

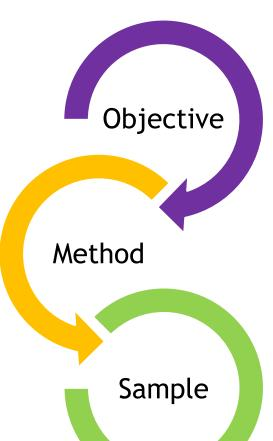


THE PERCEPTION OF GENDER AND WOMEN IN TURKEY 2018

Kadir Has University Gender and Women Studies Research Center

General Framework

The study was conducted with 1205 people 18 years old and older representing the urban population of Turkey. According to the 2017 ADNK (Address-based population registration) data, the urban population constitutes 92% of the total population in Turkey. Sample choice was made by random sample selection based on cluster sampling. The fieldwork of the research was carried out between January and February 2018 and it was conducted by Frekans Araştırma (Frekans Research).



The public approach, in Turkey, to domestic, social and political issues indicates the level of Gender and Women's participation in the public sphere.

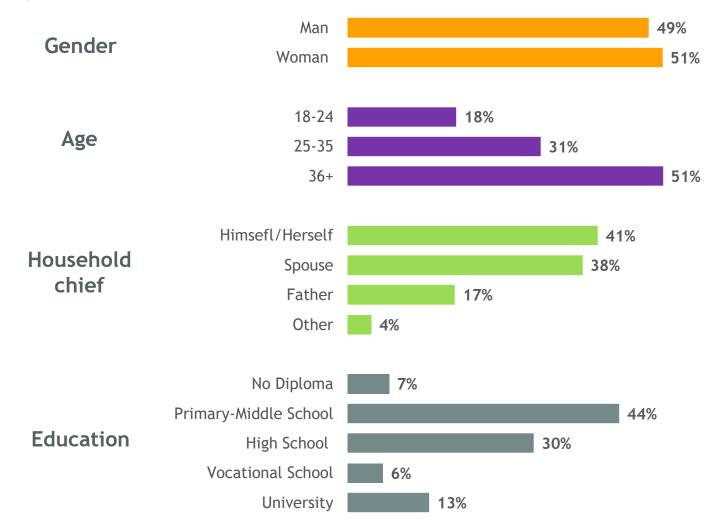
Adana, Ankara, Antalya, Batman, Bursa, Çanakkale, Denizli, Diyarbakır, Erzurum, Gaziantep, Hatay, İstanbul, İzmir, Kayseri, Kocaeli, Konya, Malatya, Manisa, Samsun, Tekirdağ, Trabzon, Van, Zonguldak





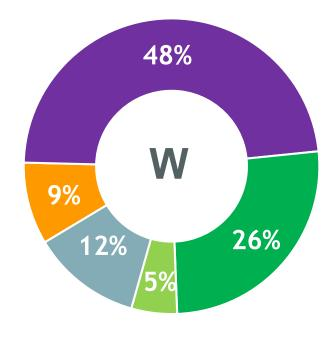
Demography

Demography



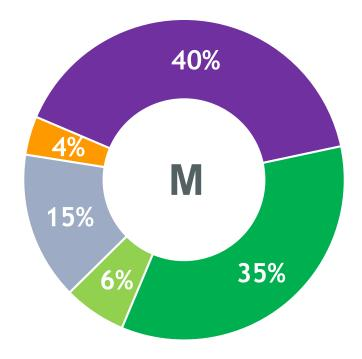
Education

In categories like "no certificate", "primary-middle school" and "high school graduate", rates are lower in women than in men, i.e. the general education level of women is lower than men.



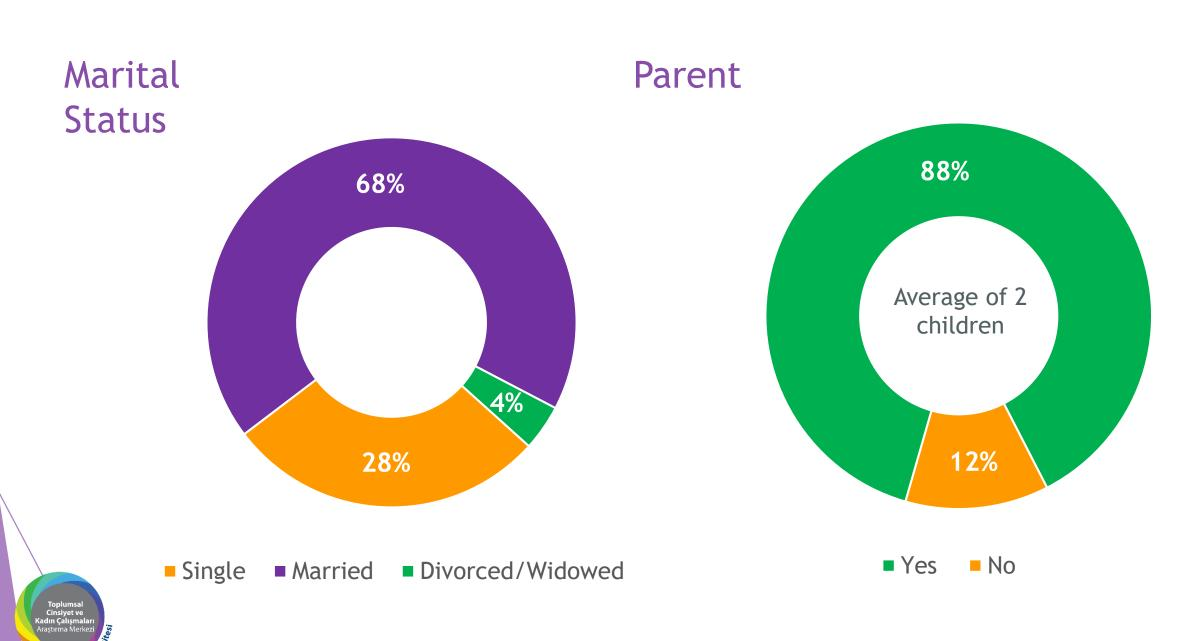


- Primary-Middle School
- High School
- Vocational School
- University and Post-graduate

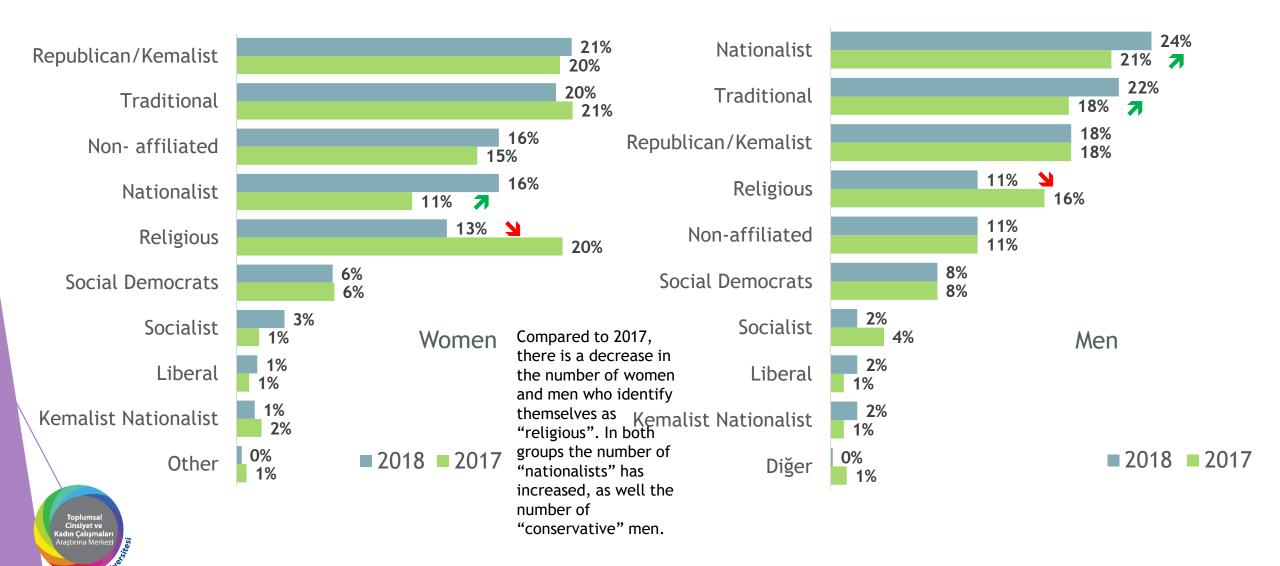


- No Diploma
- Primary-Middle School
- High Scool
- Vocational School





Political Dispositions



Marital and Family Decisions

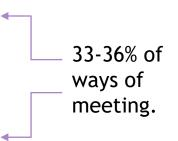
Meeting with Spouse

How did you meet your current/ex spouse?

	2016 (%)	2017 (%)	2018 (%)	Average Age 2016	Average Age 2017	Average Age 2018	
We knew each other, we were neighbors	%4	%7	%4	48	49	48	•
Family members of my age introduced us	%7	%6	%4	45	45	44	
Older family member introduced us	%46	%40	%44	52	44	45	
We knew each other, we are relatives	%8	%12	%11	52	44	45	4
We met ourselves in school	%3	%3	%4	42	40	31	
We met ourselves in other social settings	%14	%15	%12	38	39	40	
We met ourselves at workplace	%6	%7	% 9	35	39	38	
Mutual friends introduced us	10%	% 9	%11	43	38	37	

The average age of the people who met their spouse by "themselve is lower than the average age of people who met their spouse by a family member of in the neighborhood.

64-67% of ways of meeting.





Marriage Decision

Who decided for the marriage?

	2016 %	2017 %	2018 %	Average Age 2016	Average Age 2017	Average Age 2018	
Eloped/ Berdel marriage* (Sister swapping and parallel weddings.)		%1	%1		53	41	•
My family decided	%7	%10	%5	51	46	45	
Arranged marriage- matchmaking	%34	%33	%37	53	45	46	4
I decided and my spouse agreed	%11	%10	%9	46	41	42	_
We decided together, and then we informed our families	%36	%32	%36	43	41	40	
My spouse decided and I agreed	%12	%14	%12	43	40	39	•

The average age of the people who got married after a third party's decision is higher than the average age of those who gave a mutual decision with their partner.

41-44% of decision-making way.

56-59% of decision-making way.

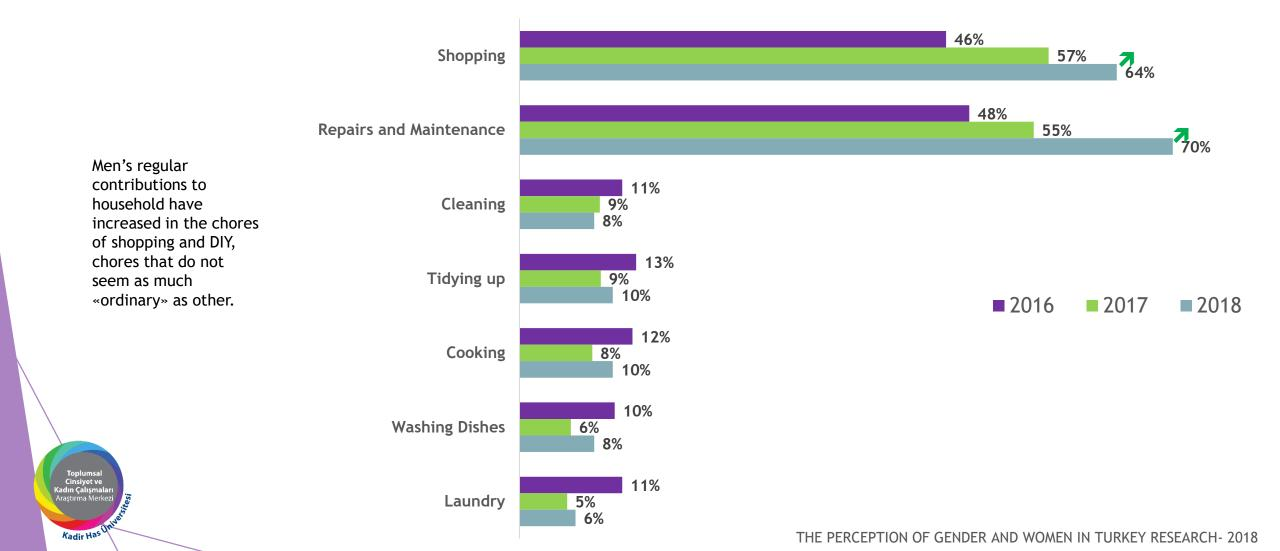


Distribution of Household and Parental Responsibilities

Men's contribution to household responsibilities (regular contributions)

To women: To what extend does your spouse contribute to household responsibilities?

To men: To what extend do you contribute to household responsibilities?

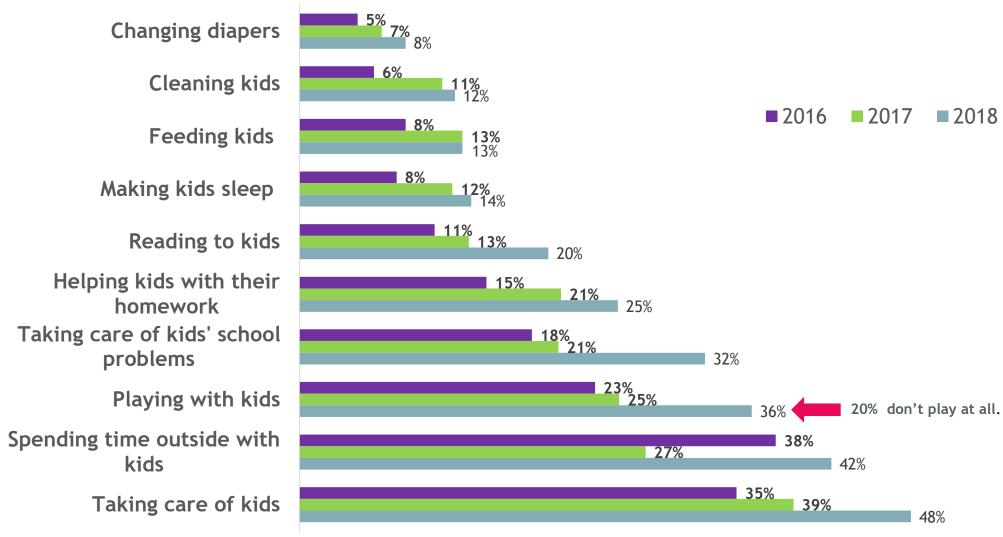


Father's contributions to child care (regular contributions)

To women: To what extend does your husband contribute to child care?

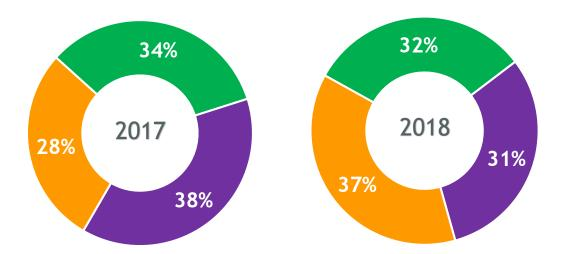
To men: To what extend do you contribute to child care?

The regular contribution of paternal care is generally low. There is increase in contributions like spending time outside with kids, playing, taking care of kids' school problems, helping with their studies and regular care. Even though regular care does not exceed 48%, 20 percent of them reported that they don't play with their children at all.



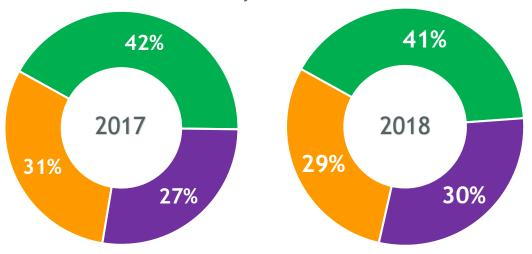
Daily Child-Care

Fathers
Would you like to contribute more to child-care?





Would you want your spouse to be more involved in day-to -day child care?



While the regular contribution of fathers in child care is low, the majority does not desire to contribute more: 37% say "no".

- Yes, I would like to contribute much more
- Yes, I would like to contribute a little more
- No, I contribute enough

While the regular contribution of fathers in child care is low, the number of mothers who wish their spouse to be more involved is not high as well: 29% say "no".



Activities Suitable for Children (% of respondents)

Consider how appropriate these situations are for boys and girls below 14 years old.

Working at a job outside of the house is not considered suitable for children under 15 years old by 85% of the respondents. Despite being legally prohibited, however, the rest 15% of the respondents continue to consider it appropriate for children.

		More suitable for girls below 14 years old		
Using public transportation alone (bus, minibus)	48%	0%	5%	47%
Shopping or going to supermarket alone	24%	0%	6%	70%
Playing in the street/ neighborhood	20%	1%	4%	74%
Helping with housework (laundry, washing dishes)	39%	19%	1%	40%
Riding a bike	12%	1%	7 %	80%
Working at a job outside of house	85%	1%	5%	9%
Looking after younger siblings	57 %	8%	1%	33%
Cooking	75%	9%	1%	15%
Going out with their friends (i.e. cinema or shopping)	80%	1%	1%	18%

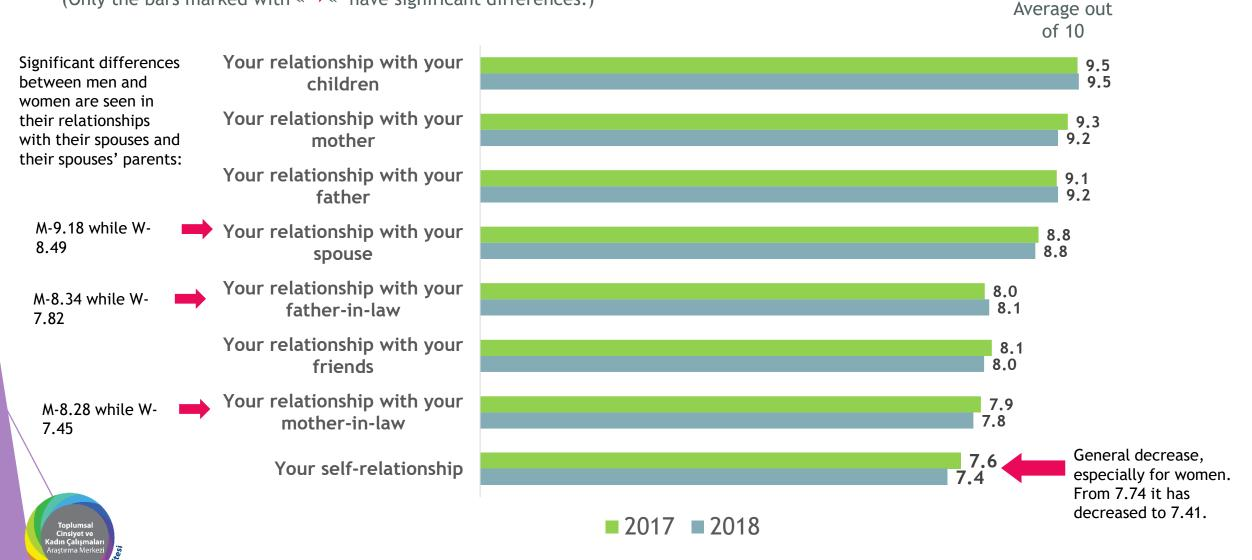


Relationships, Happiness and Trust

Satisfaction from life

Kadir Has

To what extent are you satisfied with your life and relationships? (Only the bars marked with «→ « have significant differences.)

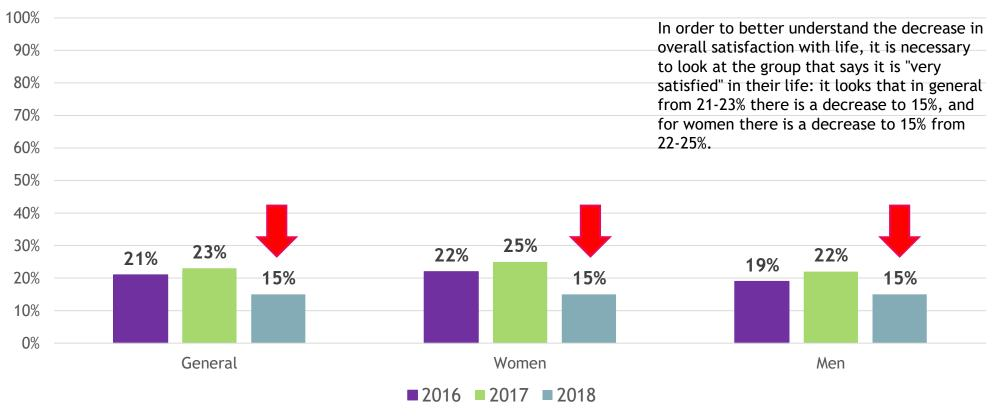


General Life Satisfaction

Kadir Has

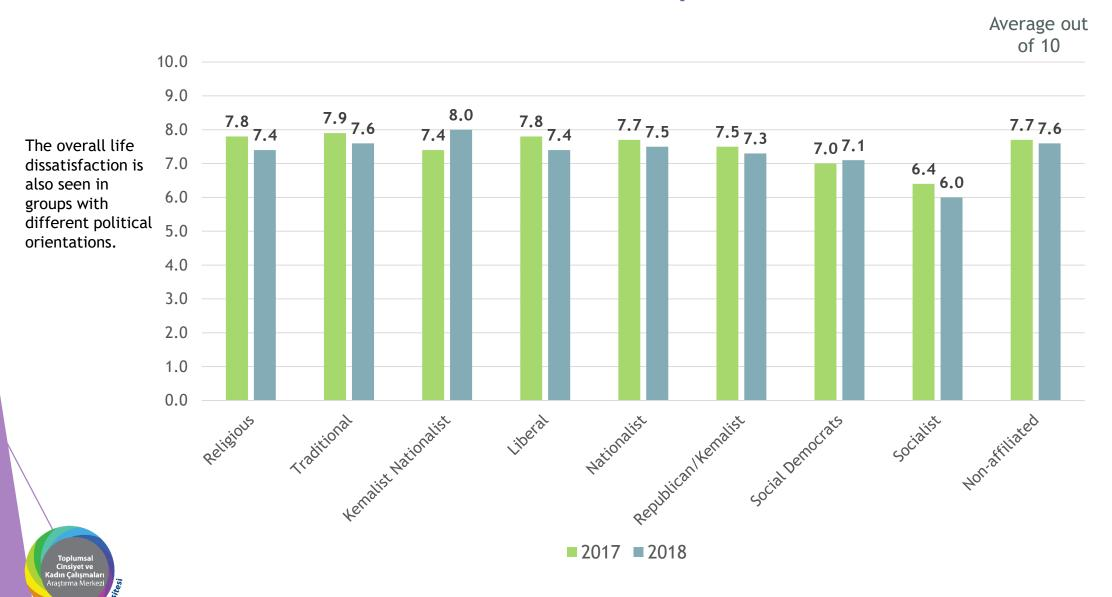
Ranks of the people who reported that they are "really satisfied" from life (Only the marked « → « ranks have significant differences.)

% of really satisfied people



Life Satisfaction and Political Disposition

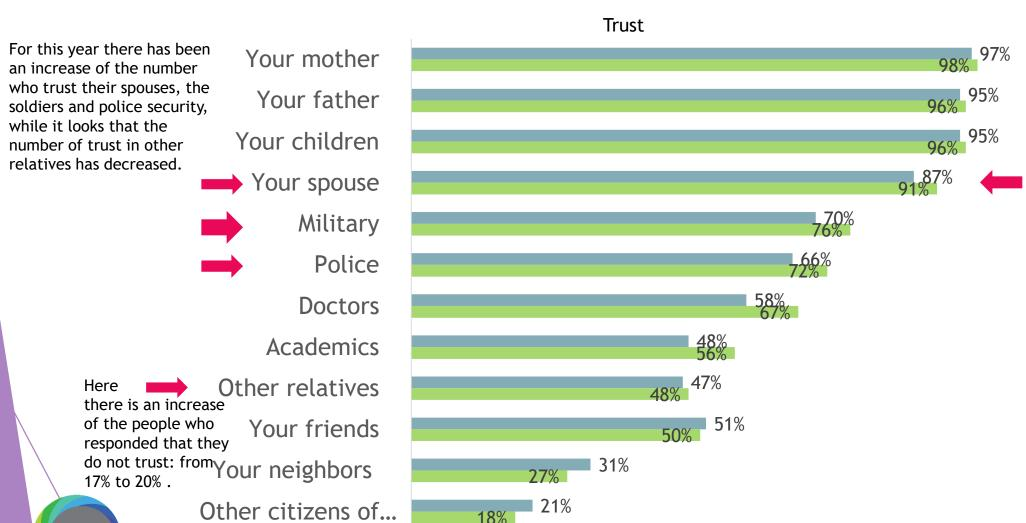
Kadir Has U



Trust (%)

Kadir Has

In what extend do you trust the people listed below to not harm you and will look after your well-being? (Only the bars marked with «—» « have significant differences.)

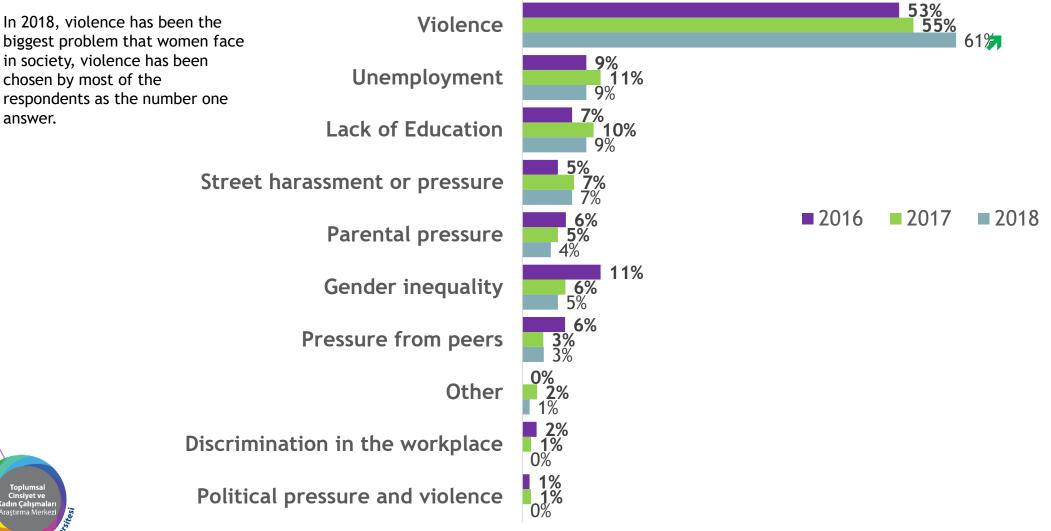


While there are not a lot of differences to be observed betwee women and men concerning to the issue of trust, the most essential difference to observe is about trust in marriage: in 2018, 96% of men responded that they trust their spouse while 87% of women responded that they trust their spouse.

Perceptions and Attitudes

The biggest problem that women face in society

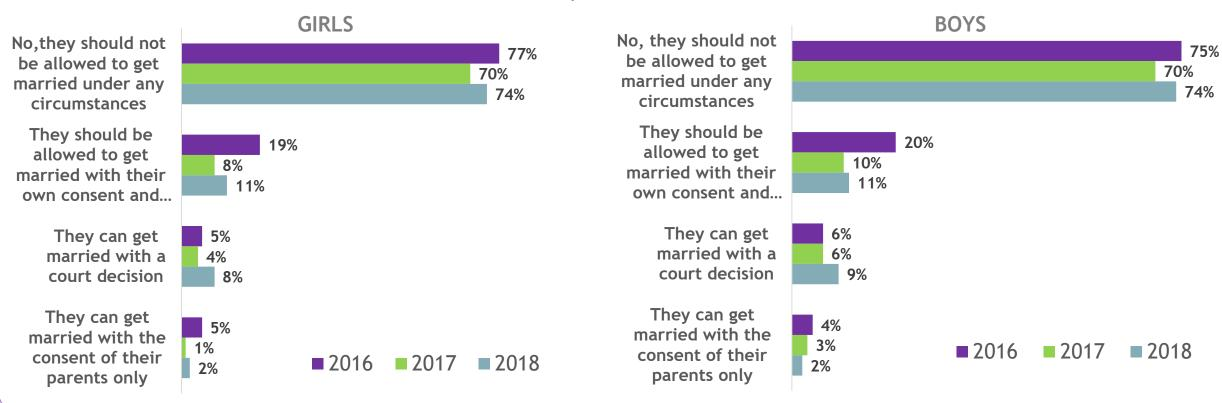
In your opinion, what is the biggest problem that women face in society in general?

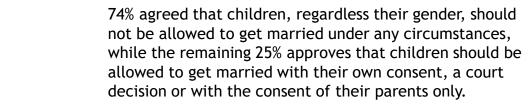


Marriages under 18 years old

Please state whether you agree with the statements regarding to child marriage, defined as marriage under 18, for boys and girls.

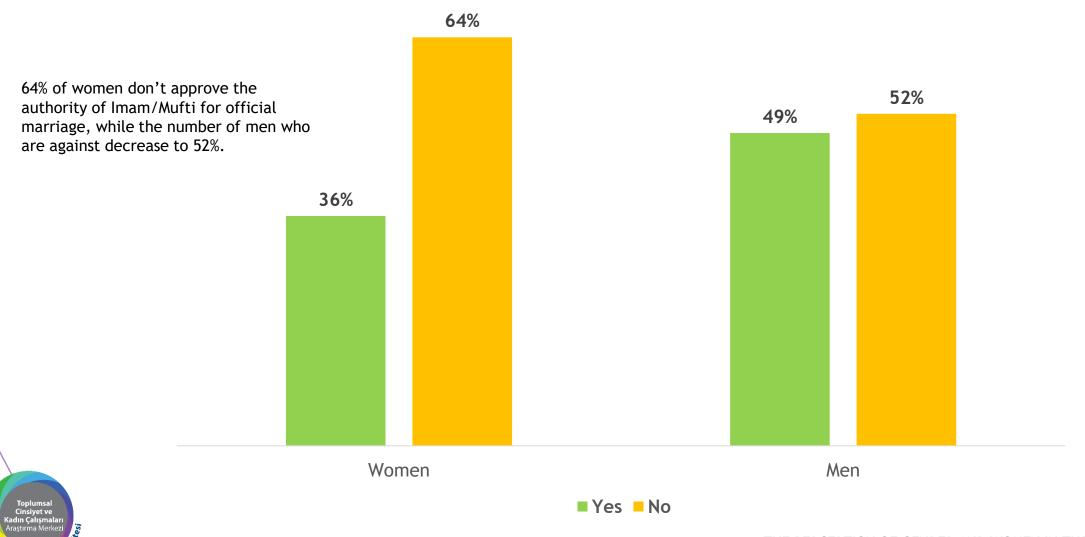
Participation%



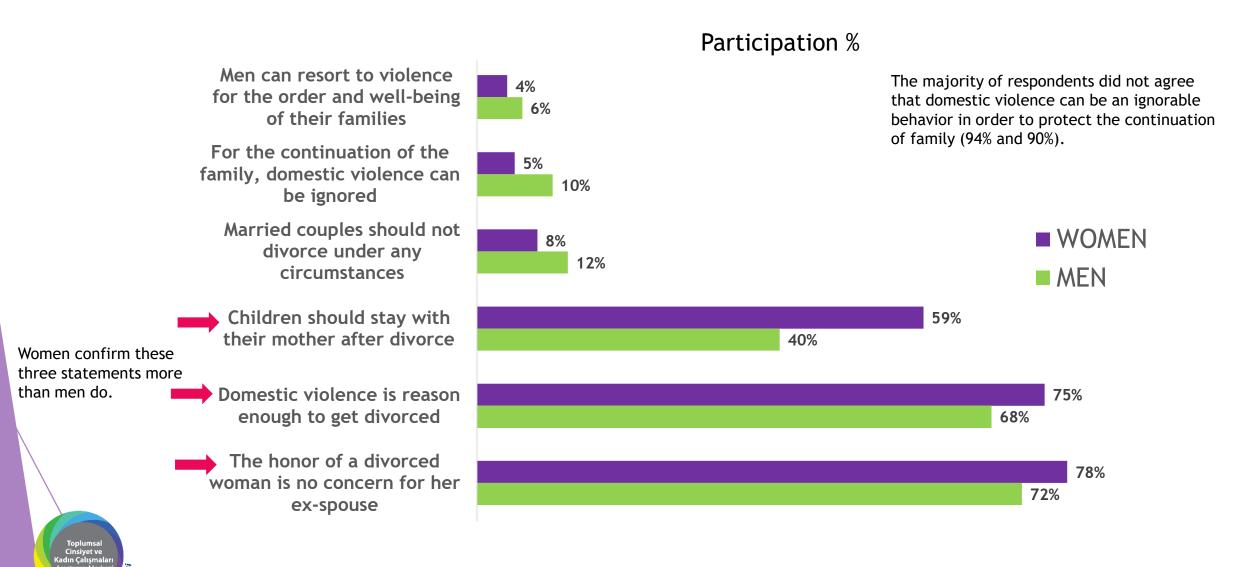


The Official Marriage Authority of İmam/mufti

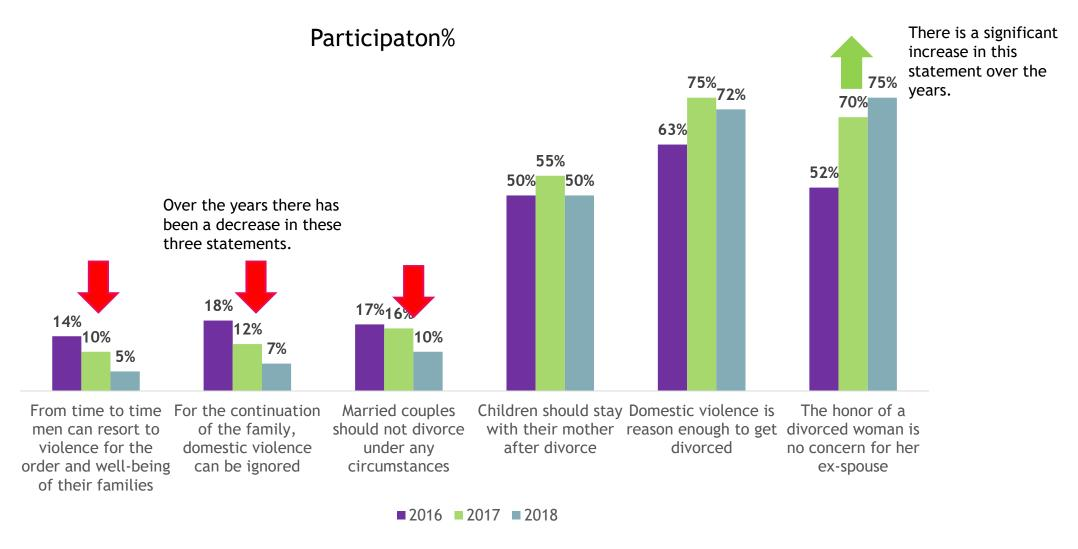
Do you approve that the Imam/muftis has the official marriage authority?



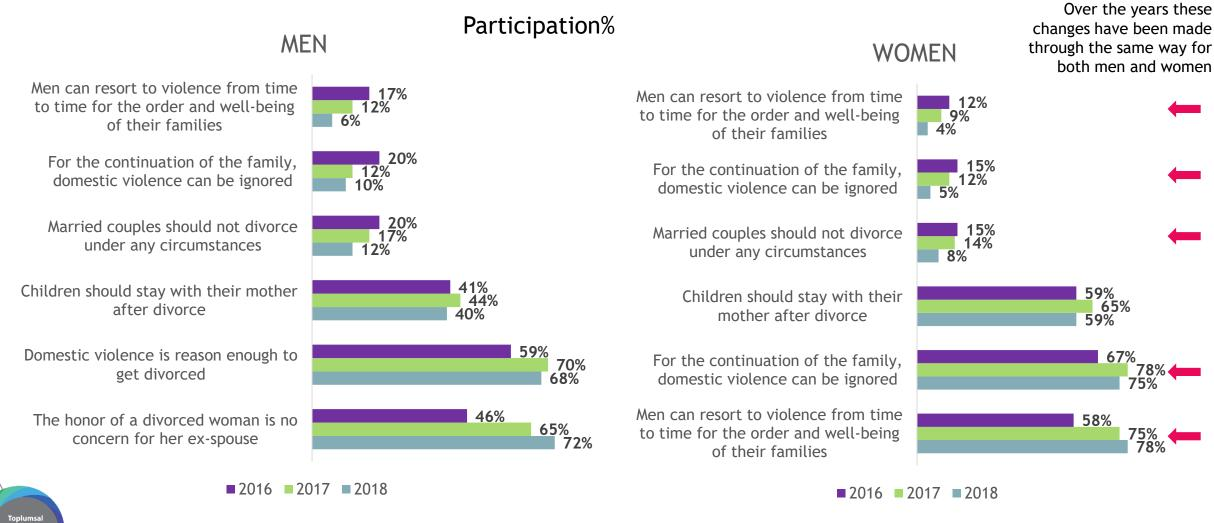
Divorce and Violence -2018



Divorce and Violence Change over the years

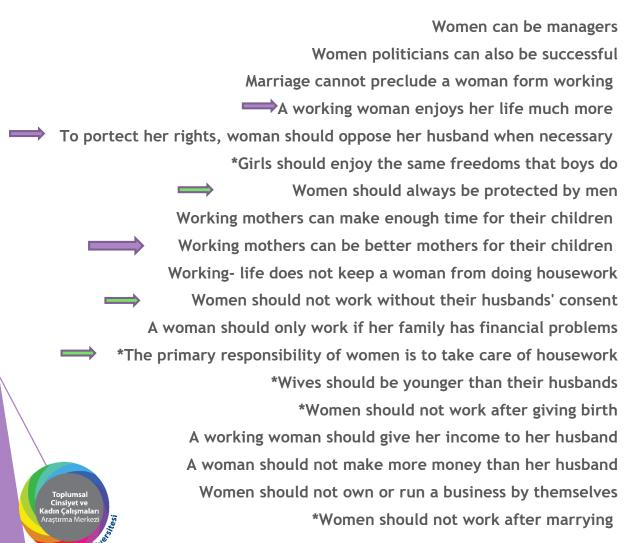


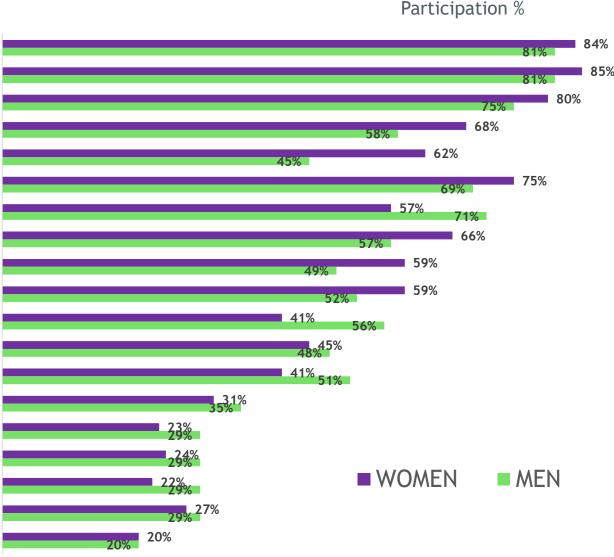
Divorce and Violence Change over the years



Gender Perception

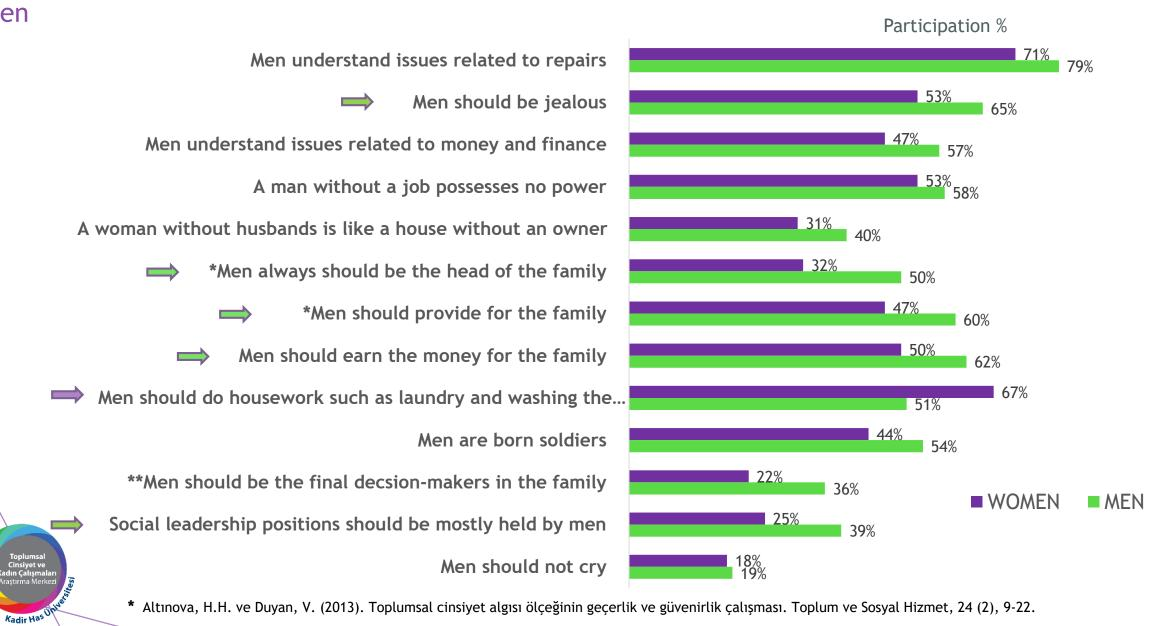
Gender Perception Scale- 2018 Women





Gender Perception Scale*

Men

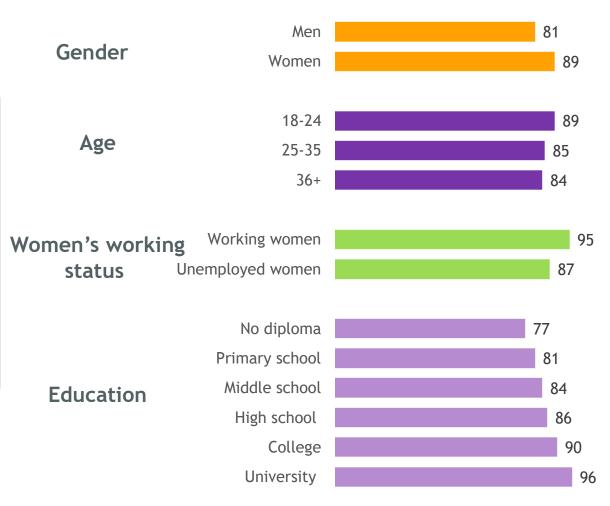


GENDER PERCEPTION 2018

Total scale points

- The scale * is formed out of 25 questions.
- The rating scale is 1-5.
- The indicated number is the total number.
- As the number increases, it is predicted that people have a more egalitarian sense of gender.

Scale-number between 25-125



Women have a more egalitarian perception than men.

Young people (18-24 years) have a more egalitarian perception compared to older people (25 years and over).

Working women have a more egalitarian perception than non-working women.

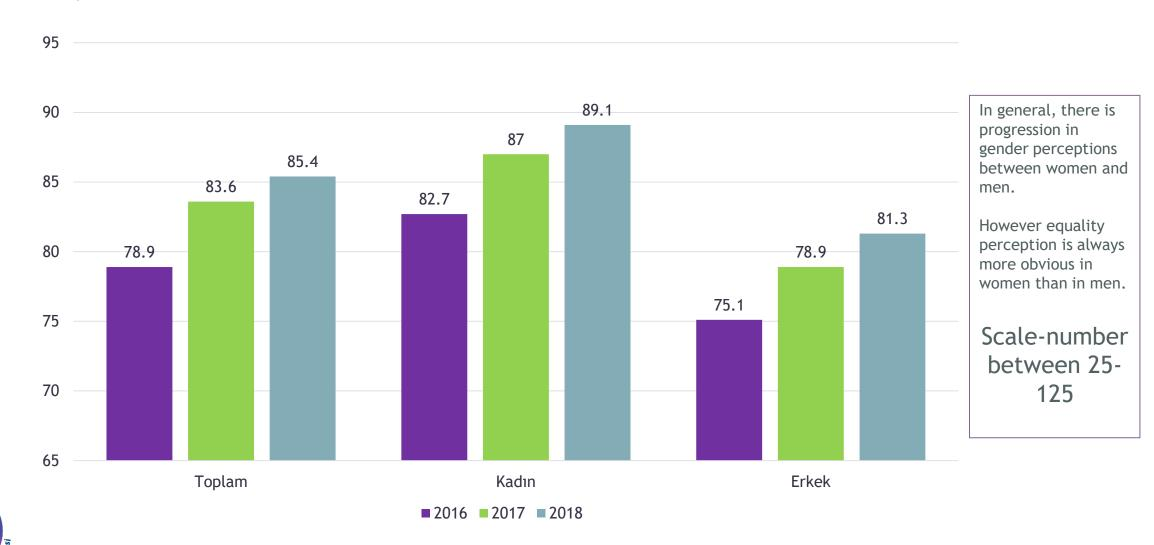
Non-certificate-holders have more traditional discriminatory perceptions than the educated people.



Gender Perception

Kadir Has

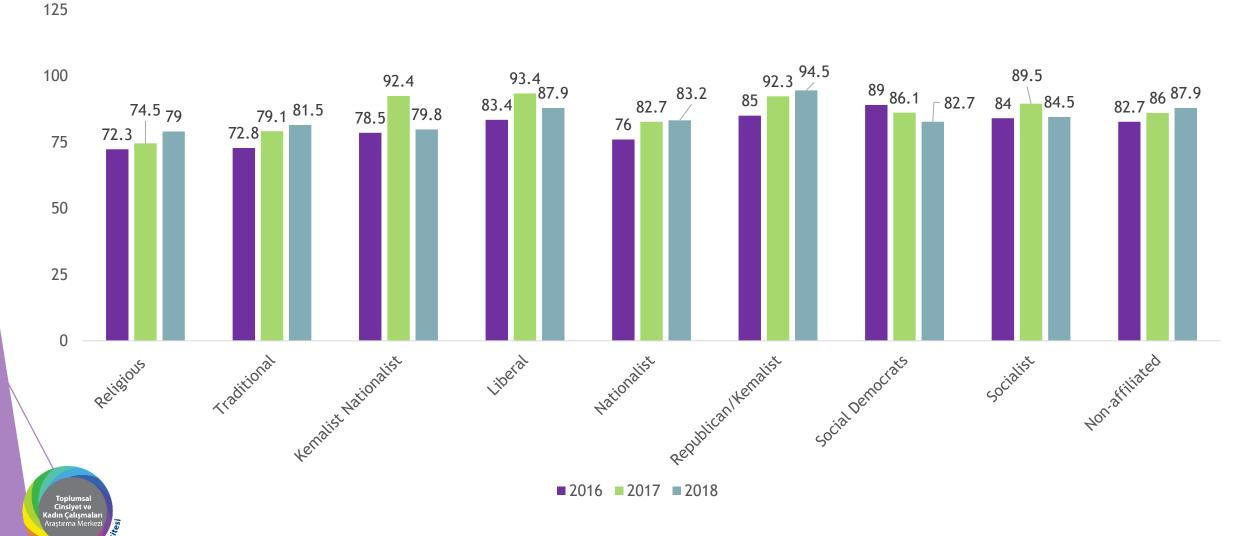
Change over years- Scale-number between 25-125



Gender Perception

Kadir Has Ü

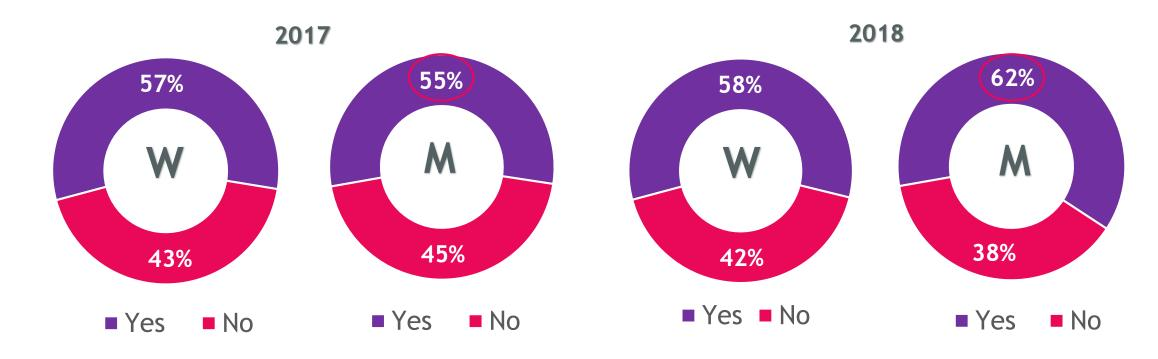
Political Orientation - Scale-number between 25-125



Meaning of Feminism

Familiarity with the Concept of Feminism

Have you ever heard before of the concept of feminism?



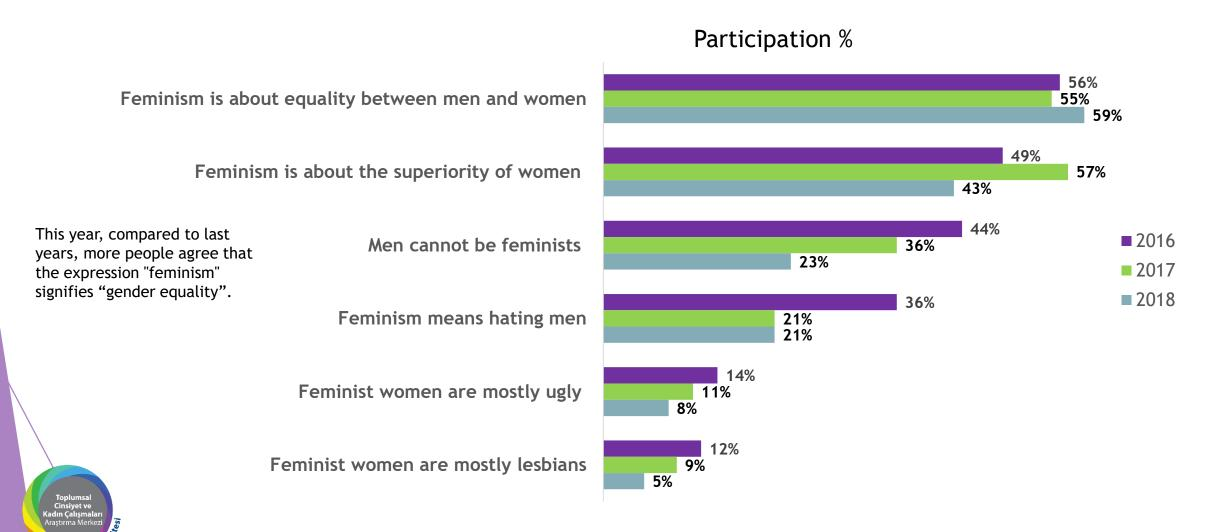
It is indicated that this year more men have heard the expression «feminism» than last year.



Attitudes towards Feminism Change over the years

Kadir Has

Can you please state whether you agree with the following statements regarding feminism?

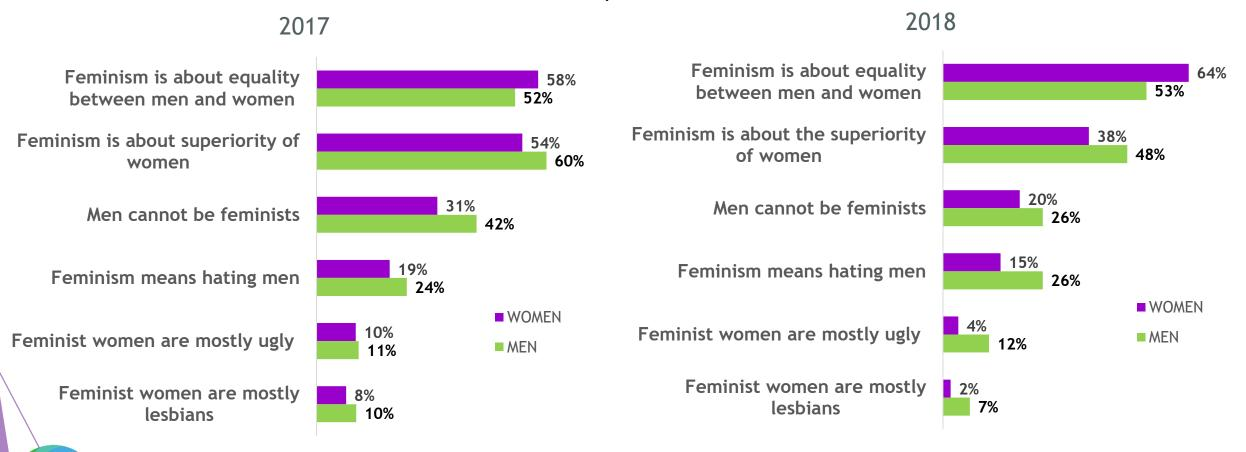


Attitudes Towards Feminism

Women and Men

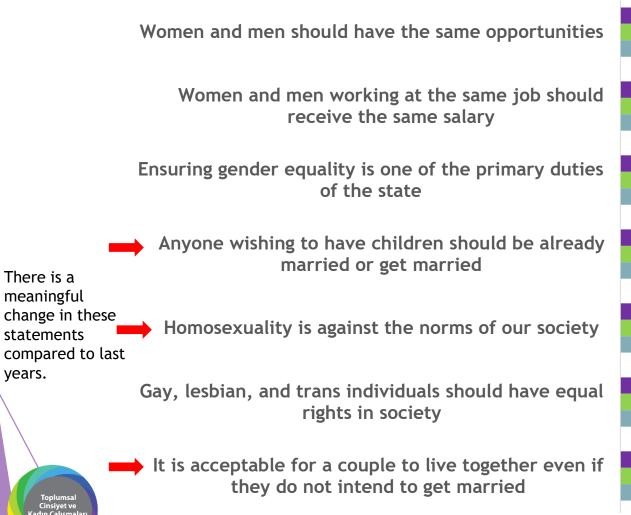
Kadir Has

Participation %

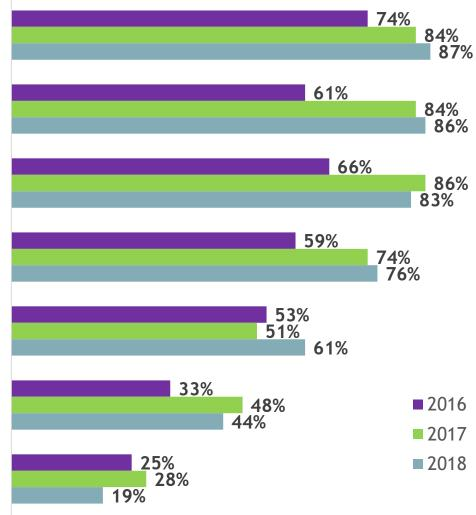


Approach to Gender Equality Change over the years



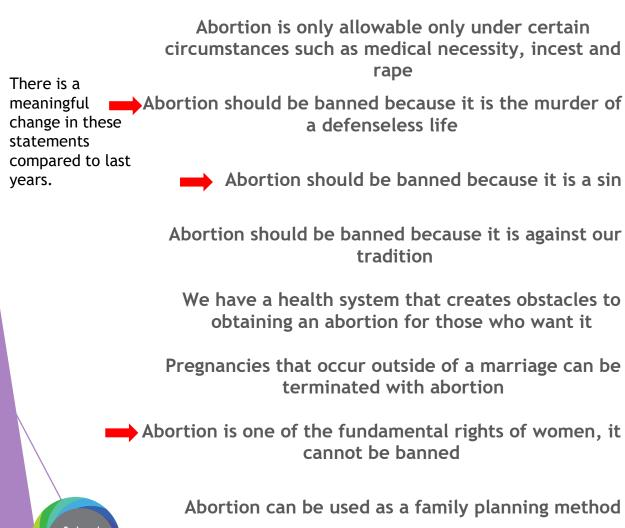


Kadir Has Ü

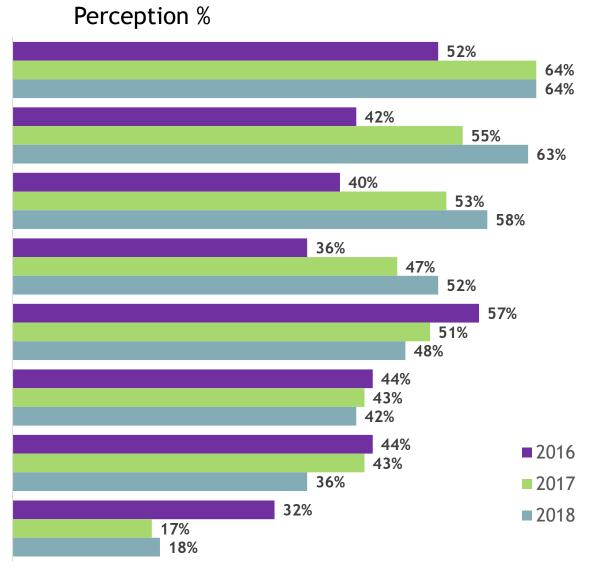


Abortion

Attitudes towards Abortion Change over the years



Kadir Has



Attitudes towards Abortion- Education

To what extent do you agree with these statements about women's abortion?

Abortion should be banned because it is the murder of a defenseless life

There are significant differences concerning the approval of these statements.

Kadir Has

Abortion should be banned because it is a sin

Abortion should be banned because it is against our tradition

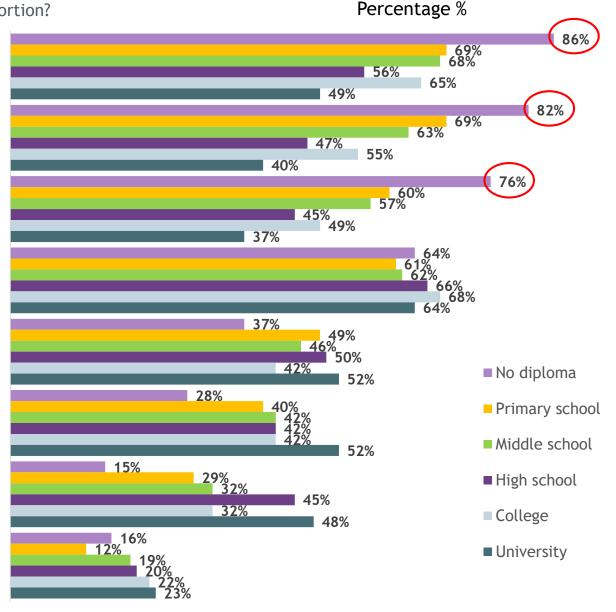
Abortion is only allowable only under certain circumstances such as medical necessity, incest and rape

Our health system creates obstacles to those want to obtain an abortion

Pregnancies that occur outside marriage can be terminated with abortion

Abortion is one of the fundamental rights of women, it cannot be banned

Abortion can be used as a family planning method



Attitudes towards abortion- Political Direction

Participation %

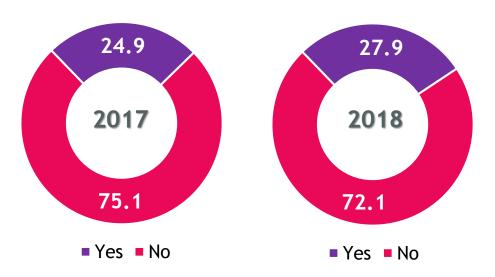
Darkly marked ratios are statistically significant gender differences within that group.

- articipation //																		
	Religious		Traditional		Kemalist Nationalist		Liberal		Nationalist		Republican/ Kemalist		Social Democrat		Socialist		No affiliated	
	M	W	M	W	М	W	М	W	М	W	M	W	M	W	М	W	М	W
Abortion is one of the fundamental rights of women, it cannot be banned.	23%	21%	20%	28%	25%	71%	40%	50%	27%	35%	60%	62%	43%	60%	55%	67%	23%	26%
Abortion should be banned because it is a sin.	82%	82%	76%	68%	50%	57%	50%	25%	57%	51%	35%	30%	57%	43%	46%	17%	66%	70%
Abortion should be banned because it is the murder of a defenseless life.	85%	82%	75 %	71%	58%	71%	50%	50%	66%	62%	44%	37%	70%	49%	64%	25%	72%	69 %
Abortion must be banned because it is against our traditions.	72 %	78%	69%	57%	58%	43%	50%	13%	52%	49%	27%	30%	57%	38%	46%	17%	62%	62%
Pregnancies that occur outside marriage can be terminated with abortion.	23%	26%	34%	37%	36%	57%	20%	50%	40%	45%	52%	53%	52%	62%	55%	67%	37%	39%
Abortion is only allowable only under certain circumstances such as medical necessity, incest and rape.	71%	69%	62%	67%	58%	71%	40%	75 %	58%	68%	64%	53%	5%	60%	91%	58%	74%	73%
Abortion can be used as a family planning method.	15%	14%	13%	16%	8%	71%	30%	13%	14%	14%	22%	19%	22%	46%	36%	67%	15%	13%
Our health system creates obstacles to those who want to obtain an abortion.	42%	27%	41%	50%	42%	43%	60%	57%	36%	49%	64%	70%	44%	62%	36%	67%	46%	44%

Women and Work Life

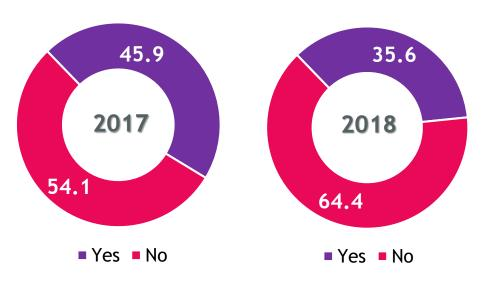
Women and Work Life

Present working status



Do you currently hold a paying job?

Past working status



Have you ever worked before?

In 2017 41% have never worked

In 2018 46% have never worked



Women and Work Life

Please state whether you agree with the following statements.

Physical harassment should be punished with termination.

The integration of women in work - life is necessary for the welfare ot the country

Verbal harassment should be punished with termination

Men should also be provided with parental leave

Working fathers can find time to take care of their children

Aen and women have the same conditions when searching for

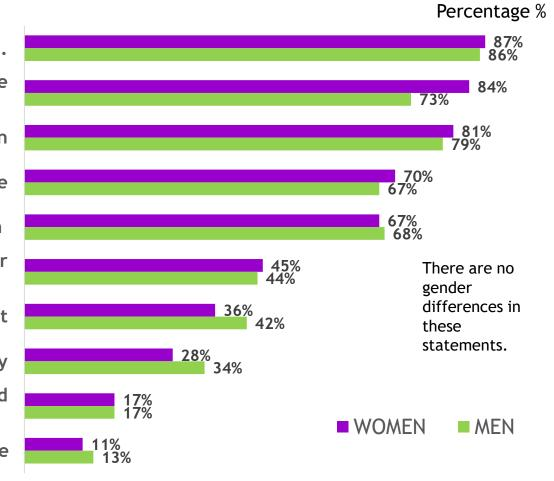
Men and women have the same conditions when searching for a job

When unemployment increases, men should be hired first

The sentimetnality of women affects work life negatively

It is a burden for employers to provide women with paid maternity leave up to 4 months

There does not have to be a nursing room at the workplace



Women and Work Life Change over the years

Physical harassment should be punished with termination

Verbal harassment should be punished with termination

The integration of women in work life is necessary for the welfare of the country

Men should also be provided with paternal leave

There is a meaningful change in these statements compared to last years.

Kadir Has

Working fathers can find the time to take care of their children

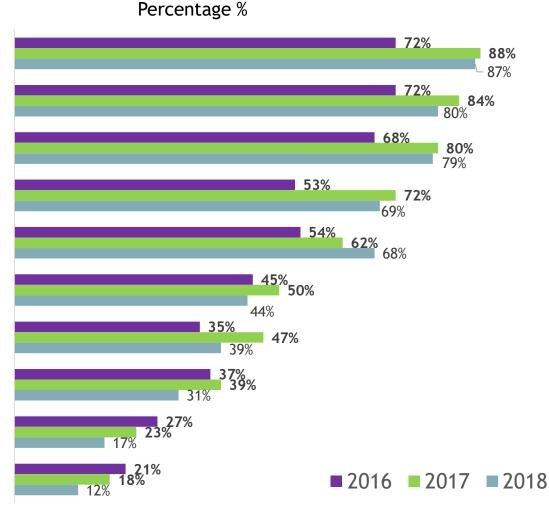
Men and women when seeking for a job have the same conditions

When unemployment increases, men should be hired first

The sentimentality of women affects work life negatively

It is a burden for employers to provide women with paid maternity leave up to 4 months

There does not have to be a nursing room at the workplace

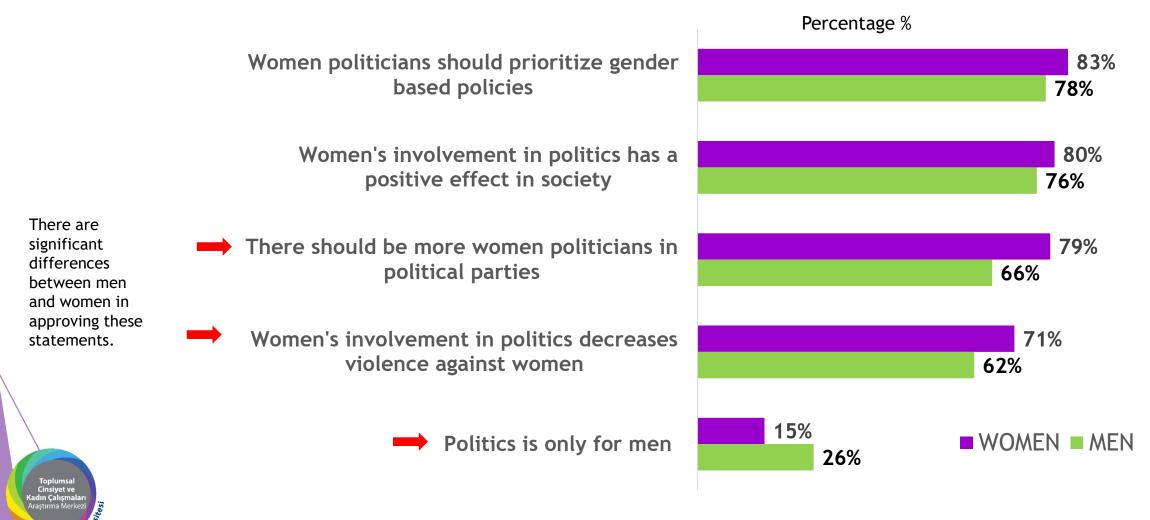


Women and Politics

Women's Involvement in Politics- 2018

Please state whether you agree with the following statements.

Kadir Has



Women's Involvement in Politics Change over the years

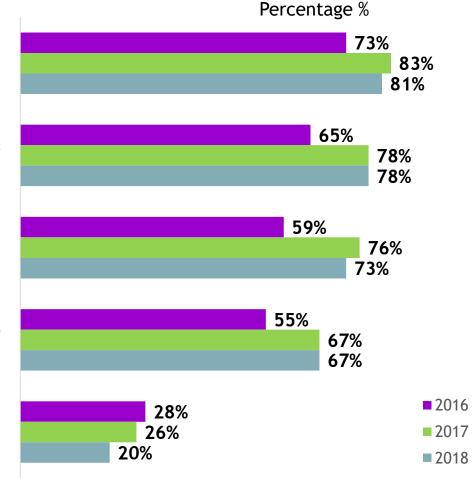
Women politicians should prioritize gendere based policies

Women's involvement in politics has a positive effect in society

There should be more women politicians in political parties

Women's involvement in politics decreases violence against women

Politics is only for men

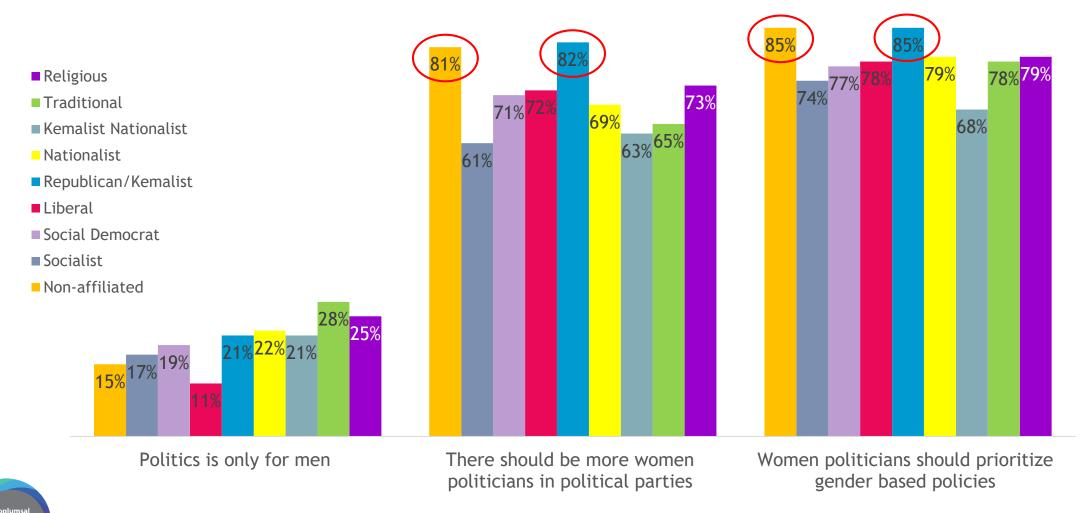




Women's Involvement in Politics

Political Direction -Percentage %

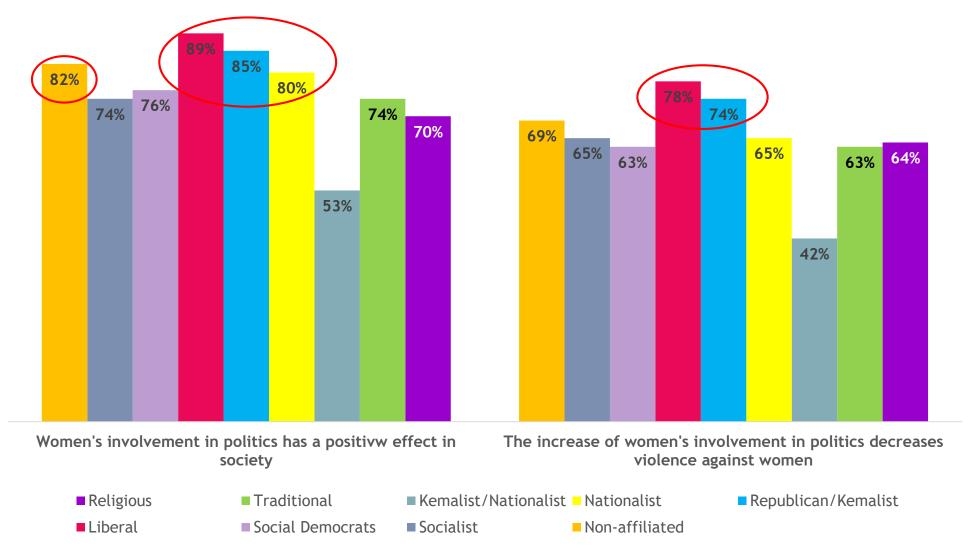
Kadir Has



Women's Involvement in Politics

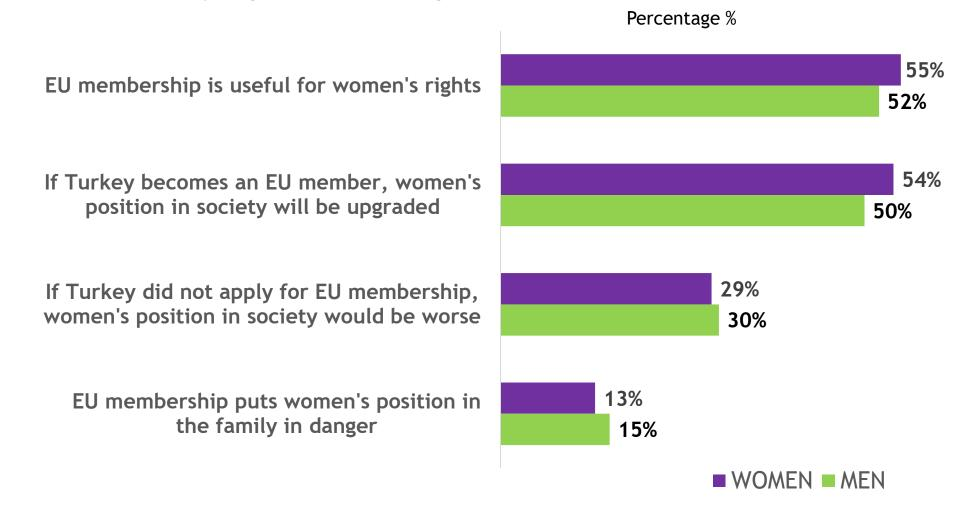
Political Direction - Percentage%

Kadir Has



European Union and Women's Rights

Now I will read you some statements about the membership of the European Union and its impact on women's rights. Please state whether you agree with the following statements.



There are no gender differences according

the impact of the EU

accession process on women's rights in the

Turkey.

European Union and Women's Rights

Year-to-Year Comparison

Now I will read you some statements about the membership of the European Union and its impact on women's rights.

Please state whether you agree with the following statements.

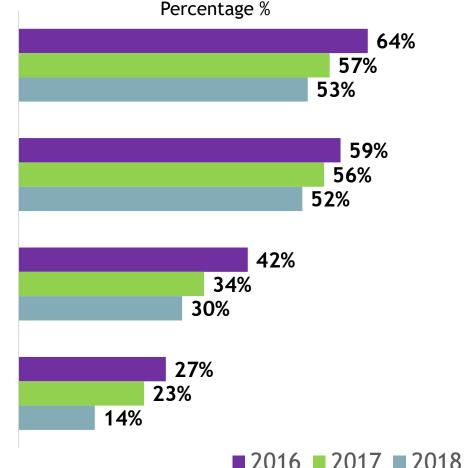
EU membership is useful for women's rights

There is a decrease in the consensus that the EU accession process over the years will have a positive impact on women's rights in the Turkey.

If Turkey becomes an EU member, women's position in society will be upgraded

If Turkey did not apply for EU membership, women's position in society would be worse

EU membership puts women's position in the family in danger





Women Politicians' Electoral Campaign

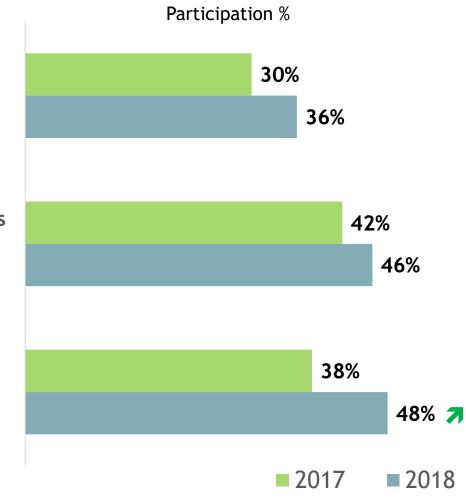
In local or general elections, while you are looking which party to vote..

Does it affect your choice when a party includes more women candidates?

This year there has been a significant increase of the influence of women's agenda on the electoral voting.

Does it affect your choice when a party states that aims at preventing violence against women?

Does it affect your choice when a party promises solutions to reduce female unemployment?





Women Politicians' Electoral Campaign

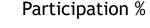
In local or general elections, while you are looking which party to vote...

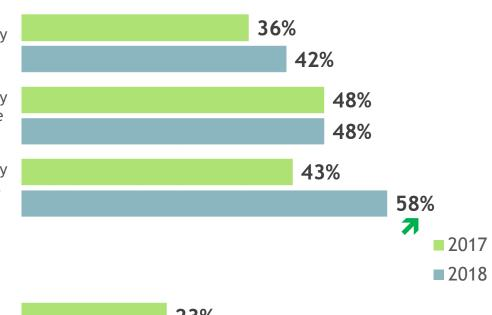
The effect of women politicians' agenda on women and men voters differs. It is more important for women voters and this is reflected by their numbers.

Does it affect your choice when a party includes more women candidates?

Does it affect your choice when a party states that it aims to prevent violence against women?

Does it affect your choice when a party promises solutions to reduce women's unemployment?



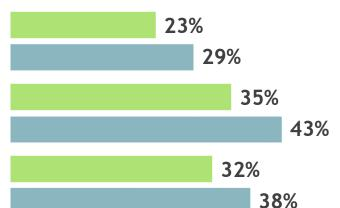


Men

Toplumsal Cinsiyet ve Kadın Çalışmaları Araştırma Merkezi Does it affect your choice when a party includes more women candidates?

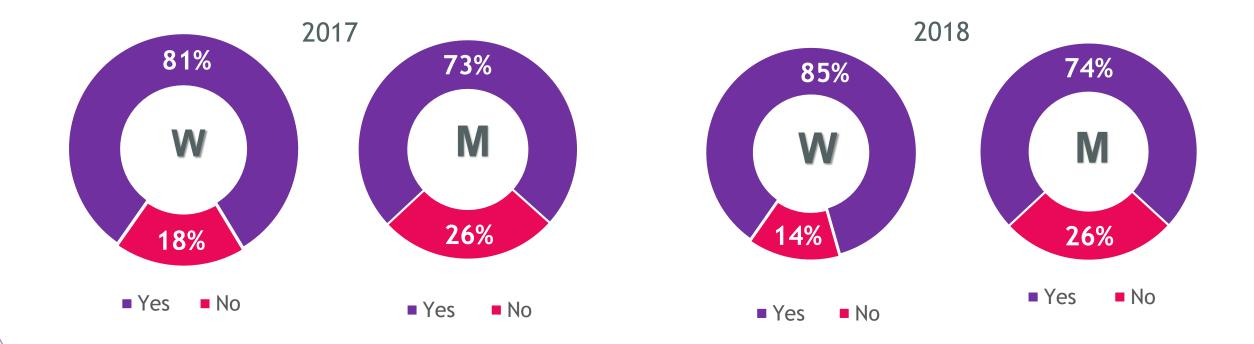
Does it affect your choice when a party states that it aims to prevent violence against women?

Does it affect your choice when a party promises solutions to reduce women's unemployment?



A Woman Leader?

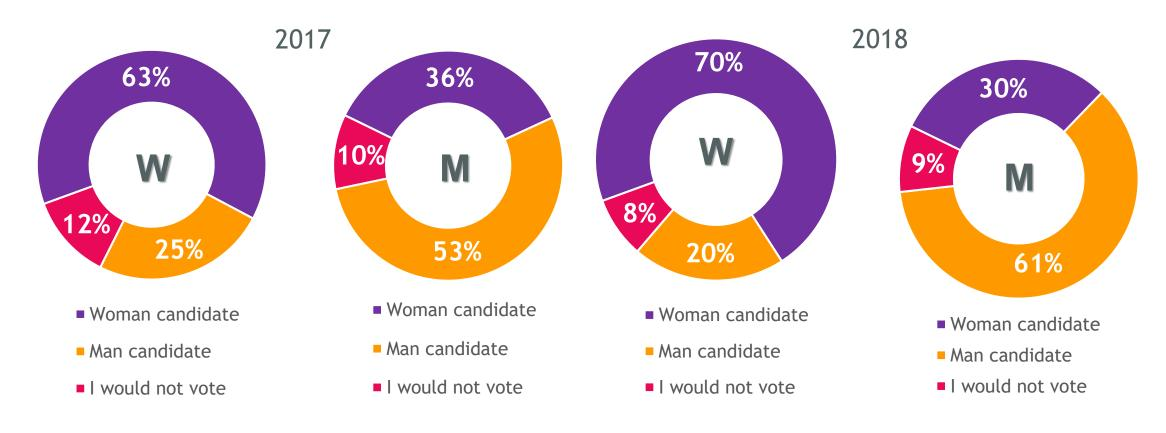
If a woman is the leader of the political party you support, would you still vote for the party?





A woman President?

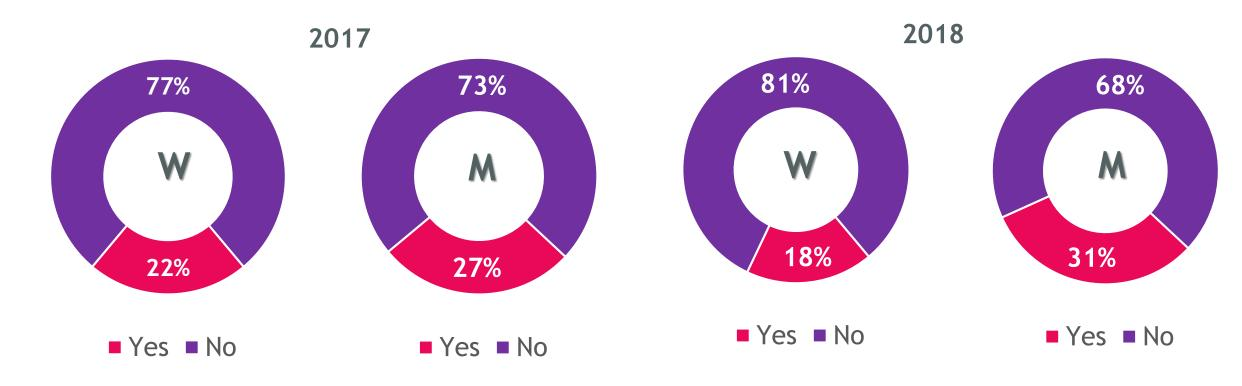
Suppose that there are two presidential candidates with very similar qualities, and one of them is woman and the other one is man. Which one would you vote for?



This year, more women would prefer a "female president", while among men, a "male president" is preferred.

Is There Equality?

Do you think that men and women have equal rights in Turkish society today?



This year, more women than in the last year, argue that there are no equal rights and possibilities between men and women, they argue that men are in an advantageous position.

Thank You!

Research Team

Assoc. Prof Mary Lou O'Neil - Gender and Women's Studies Research Center Asst. Prof. Dr. Aslı Çarkoğlu - Faculty of Economics, Administration, and Social Sciences, Pyschology Department

Contact

Kadir Has Üniversitesi

Kadir Has Caddesi, Cibali, 34083 İSTANBUL

Tel: +90 (212) 533 65 32



Khasedutr

GenderKHAS



@Khasedutr

@GenderKhas

http://www.khas.edu.tr

http://www.khas.edu.tr/kadin/100